TUBULAR AND SUPPLIES



MAGNUM™ SERIES

MAGNUM™

CHROME PLATED
17 GAUGE BRASS
P-TRAPS
WITH CLEANOUT

With heavy pattern machined brass rod nuts and premium leak-free polythermal washers



PACKAGED IN HEAVY CORRUGATED BOXES - 25 PER CASE

Item#	Description	Price	Stock
50-533	1-1/4" with Shallow Flange	94.68	
50-534	1-1/2" with Shallow Flange	104.33	

MAGNUMTM

CHROME PLATED
17 GAUGE BRASS
LOW INLET
P-TRAPS

With heavy pattern machined brass rod nuts and premium leak-free polythermal washers



PACKAGED IN HEAVY CORRUGATED BOXES - 25 PER CASE

Item #	Description	Price	Stock
50-525	1-1/4" with Shallow Flange	82.65	
50-526	1-1/2" with Shallow Flange	87.55	

CHROME PLATED 22 GAUGE BRASS P-TRAPS WITH DIE CAST NUTS

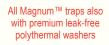


25 DISPLAY BAGS PER CASE

Item #	Description	Price	Stock
50-750	1-1/4" with Shallow Flange	28.50	
50-752	1-1/2" with Shallow Flange	25.68	

MAGNUMTM

CHROME PLATED 20 GAUGE BRASS REPAIR TRAP





PACKAGED IN HEAVY CORRUGATED BOXES - 25 PER CASE

Item #	Description	Price	Stock
50-560	Boxed 1-1/4" Repair Trap	72.53	
50-561	Boxed 1-1/2" Repair Trap	76.88	

MAGNUMTM

POLISHED CHROME 17 GAUGE BRASS P-TRAPS



All MAGNUM™ tubular products come packaged in a heavy corrugated display box with an illustrated bar coded label for easy product

MAGNUM™

identification.

17 GAUGE BRASS LONG ARM P-TRAPS



PACKAGED IN HEAVY CORRUGATED BOXES - 25 PER CASE

	Item #			Stock
	50-540	1-1/4" 13" Long w/Shallow Flange	74.75	
l	50-541	1-1/2" 15" Long w/Shallow Flange	78.15	

MAGNUM™

CHROME PLATED
20 GAUGE BRASS
P-TRAPS



With heavy pattern machined

brass rod nuts and premium

PACKAGED IN HEAVY CORRUGATED BOXES - 25 PER CASE

Item #	Description	Price	Stock
50-515	1-1/4" w/Deep Flange (Shown)	55.70	
50-512		73.25	





		.J DONLO	LIT OAGL
Item #	Description	Price	Stock
50-715	1-1/4" w/Shallow Flange (Shown)	31.10	
50-718	1-1/2" with Shallow Flange	35.43	

CHROME PLATED 17 GAUGE
SINK TRAP
WITH COVER, BRASS NUTS AND
PVC SCHEDULE 40 ADAPTER



Item #	Description	Price	Stock
50-535	1-1/2" Sink Trap With Cover	108.68	



Item #	Description	Price	Stock
50-909	1-1/2" with Deep Flange	58.35	

All Magnum™ traps also

with premium leak-free

polythermal washers

ADVANTAGE Tubular

CHROME PLATED
17 GAUGE BRASS
P-TRAPS
WITH DIE CAST NUTS



ı	Item #	1	Price	Stock
	50-804	1-1/4" with Deep Flange	39.40	
	50-808	1-1/2" with Deep Flange	43.68	

MAGNUM™ CHROME PLATED

17 GAUGE BRASS IPS SINK TRAP

• Cast brass IPS elbow and

Cast brass IPS elbow and captive brass nut at swivel

PACKAGED IN HEAVY CORRUGATED BOXES - 25 PER CASE

Item #	Description	Price	Stock
50-531	Boxed 1-1/4" IPS Satin	75.18	
50-520	Boxed 1-1/2" IPS Satin	75.18	

FLUSH ELBOWS





• 20 gauge chrome plated heavy brass nuts and washers

0 0	. ,		
Item#	Description	Price	Stock
61-153	2" x 6" x 8" Repair Elbow	167.18	
61-150	2" x 4" x 6" Flush Elbow	113.63	
61-152	2" x 6" x 8" Flush Elbow	100.02	

MAGNUM™ SERIES



TUBULAR AND SUPPLIES

MAGNUMTM

CHROME PLATED 17 GAUGE BRASS J-BENDS **LESS CLEANOUT**

With heavy pattern machined brass rod nuts and premium leak-free polythermal washers



PACKAGED IN HEAVY CORRUGATED BOXES - 25 PER CASE

Item #	Description	Price	Stock
50-572	1-1/4" J-Bend 17 Gauge	38.40	
50-577	1-1/2" J-Bend 17 Gauge	41.80	

MAGNUMTM

CHROME PLATED BRASS J-BENDS **FOR SINK TRAPS**

With heavy pattern machined brass rod nuts and premium leak-free polythermal washers

PACKAGED IN HEAVY CORRUGATED BOXES - 25 PER CASE

l	Item #	Description	Price	Stock
l	50-555	1-1/2" J-Bend 20 Gauge	41.80	
l	50-532	1-1/4" J-Bend 17 Gauge	43.43	
	50-524	1-1/2" J-Bend 17 Gauge	44.65	

MAGNUM™

CHROME PLATED LOW INLET SINK TRAP **J-BENDS**

With heavy pattern machined brass rod nuts and premium leak-free polythermal washers

PACKAGED IN HEAVY CORRUGATED BOXES - 25 PER CASE

Item #	Description	Price	Stock
50-514	1-1/2" J-Bend 20 Gauge	55.15	

MAGNUM™

CHROME PLATED 20 GAUGE BRASS HIGH INLET J-BEND

With heavy pattern machined brass rod nuts and premium leak-free polythermal washers



With heavy pattern

machined brass rod nuts

and premium leak-free

polythermal washers

BOXES - 25 PER CASE

PACKAGED IN HEAVY CORRUGATED BOXES - 25 PER CASE

Item #	Description	Price	Stock
50-584	1-1/2" J-Bend 20 Gauge	55.18	

FOR SINK TRAP W/DIE CAST NUTS

- · Captive brass nut at swivel
- · Heavy cast brass nut
- 1 per bar coded display box
- 25 boxes per case

Item #	Description	Price	Stock
50-330	1-1/2" J-Bend 22 Gauge	35.80	
50-326	1-1/2" J-Bend 20 Gauge	30.43	

CHROME PLATED LOW INLET




	Item #	Description	Price	Stock
	50-127	1-1/4" J-Bend 17 Gauge	58.53	

CHROME PLATED BRASS J-BENDS

Item #	Description	Price	Stock
50-330	1-1/2" J-Bend 22 Gauge	35.80	
50-326	1-1/2" J-Bend 20 Gauge	30.43	

J-BENDS



CHROME PLATED BRASS CENTER-OUTLET SLIP JOINT 1-1/2" SINK WASTES

 Center to center 16" long

- 4" tailpiece
- · Furnished with four die cast slip nuts
- 1 per box 25 boxes per case

Item #	Description	Price	Stock
51-150	20 Gauge w/Standard Tee	96.43	
51-513		113.62	
	With Magnum™ Heavy Pattern		
	Machined Brass Rod Nuts		

CHROME PLATED BRASS 16" SLIP JOINT CONNECTION END OUTLET SINK WASTES

J-BENDS WITH DIE **CAST NUTS**

CHROME PLATED

BRASS 20 GAUGE

- · Chrome plated die cast nuts
- 1 per bar coded display box
- 25 boxes per case

Item #	Description	Price	Stock
50-173	1-1/4" J-Bend 20 Gauge	33.68	
50-175	1-1/2" J-Bend 20 Gauge	38.78	

CHROME PLATED BRASS CENTER-OUTLET DIRECT CONNECT

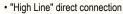
1-1/2" SINK WASTES

- · Center to center 16" long
- 4" tailpiece
- · Furnished with two die cast slip nuts
- 1 per box 25 boxes per case

Item #	Description	Price	Stock
51-151	20 Gauge w/Standard Tee	98.55	
51-553		119.63	
	With Magnum™ Heavy Pattern Machined Brass Rod Nuts		

CHROME PLATED BRASS 16" DIRECT CONNECTION END OUTLET SINK WASTES





- 16" center to center overall length
- 1-1/2" size
- 4" tailniece
- · 25 boxes per case

V	WITH DIE CAST NUTS				
Item #	Description	Price	Stock		
51-106	Direct Connect - 20 Gauge	84.98			
W	ITH MAGNUM™ I	HEAV	Y		
	TERN MACHINEI				
ROD	NUTS AND BAFI	FLE T	EES		
Item #	Description	Price	Stock		
51-500	Direct Connect - 17 Gauge	110.15			

MAGNUMTM

CHROME PLATED 17 GAUGE BRASS SINK WASTE DISPOSER

- Inlet tube center to end Disposer - 13" Sink - 8"
- · Baffle tee

PACKAGED IN HEAVY CORRUGATED · Direct connection

Item #	Description	Price	Stock
51-518	1-1/2" Sink Waste Disposer	109.20	

CHROME PLATED BRASS "S" TRAPS



- · Less cleanout
- · Furnished with deep chrome plated flange
- 1 per box
- 25 per case

20 poi 0	400		
WITH	DIE CAST NUTS - 2	0 GA	UGE
Item #	Description	Price	Stock
50-203	1-1/4" - 20 Gauge - Chrome	65.30	
50-204	1-1/2" - 20 Gauge - Chrome	86.23	
W	ITH MAGNUM™ H	EAV	Y

PATTERN MACHINED BRASS

K	100		
Item #	Description	Price	Stock
50-500	1-1/4" - 17 Gauge - Chrome	90.85	
50-551	1-1/2" - 17 Gauge - Satin	95.65	
50-507	1-1/2" - Anti-Siphon - Chrome	95.38	

· Slip joint connection

- 16" center to center overall length
- 1-1/2" size
- 4" tailpiece
- · 25 boxes per case

WITH DIE CAST NUTS				
Item #	Description	Price Stock		
51-108	Slip Joint - 20 Gauge	92.55		
W	WITH MAGNUM™ HEAVY			
PAT	TERN MACHIN	IED BRASS		
ROD	NUTS AND BA	AFFLE TEES		
Item #	Description	Price Stock		
51-560	Slip Joint - 17 Gauge	113.05		

TUBULAR AND SUPPLIES



BRASS TUBULAR

CHROME PLATED BRASS SLIP JOINT CONNECTION SINK WASTE ARM



- Used on end outlet of the 51-108
- · Die Cast Nut
- 14-7/8" center to end
- 25 boxes per case

Item #	Description	Price	Stock
51-137	1-1/2" Sink Waste Arm - 20 Ga.	57.55	

MAGNUM™

CHROME PLATED BRASS SLIP JOINT CONNECTION SINK WASTE ARM



PACKAGED IN HEAVY

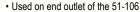
CORRUGATED BOXES

- 25 PER CASE

- · Used on end outlet of the 51-560
- · Machined Brass Nut
- 14-7/8" center to end
- · 25 boxes per case

Item #			Stock
51-536	1-1/2" Sink Waste Arm - 17 Ga.	55.88	

CHROME PLATED BRASS 20 GAUGE **DIRECT CONNECTION** SINK WASTE ARM



- 14-7/8" center to end
- 25 boxes per case

Item #		Price	
51-127	1-1/2" Sink Waste Arm - 20 Ga.	43.50	

3 FOOT 17 GAUGE **TUBE**

Item #	Description	Price	Stock
51-315	1-1/2" x 3' - 17 Ga. Tube	107.10	

MAGNUM™

CHROMED BRASS TRAP OFFSETS

• 11-1/2" long

• Will offset from 1-1/2" to 6-1/4" C to C

Item #	Description	Price	Stock
51-517	1-1/2" Chrome 22 Ga. W/Die Cast Nuts	27.75	
51-521	1-1/4" Chrome 20 Ga.	44.80	
51-522	1-1/2" Chrome 20 Ga.	48.48	
51-523	1-1/4" Chrome 17 Ga.	58.60	
51-524	1-1/2"Chrome 17 Ga.	73.15	

CHROME PLATED BRASS 17 GAUGE **DIRECT CONNECTION** SINK WASTE ARM

- Used on end outlet of the 51-500
- 14-7/8" center to end
- 25 boxes per case

Item #	Description	Price	Stock
51-126	1-1/2" Sink Waste Arm - 17 Ga.	50.05	

SLIP JOINT EXTENSION TUBES



WIELL DIE GAGE MILEG						
V	WITH DIE CAST NUTS					
	(24 PER CASE)					
Item #	Description	Price	Stock			
51-210	1-1/4" x 6" Chrome 22 Ga.	15.66				
51-211	1-1/4" x 8" Chrome 22 Ga.	17.16				
51-213	1-1/4" x 12" Chrome 22 Ga.	22.29				
51-214	1-1/2" x 6" Chrome 22 Ga.	16.77				
51-215	1-1/2" x 8" Chrome 22 Ga.	18.66				
51-217	1-1/2" x 12" Chrome 22 Ga.	23.49				
51-212	1-1/4" x 8" Chrome 20 Ga.	27.33				
51-216	1-1/2" x 8" Chrome 20 Ga.	28.59				
W	TH MAGNUM™ H	FΔV	Y			

PAT	TERN MACHINED	BR/	SS
	NUTS (24 PER CASE -	1 PER	BOX)
Item #	Description	Price	Stock
51-561	1-1/4" x 8" Chrome 17 Ga.	32.30	
51-564	1-1/2" x 8" Chrome 17 Ga.	34.60	
51-565	1-1/2" x 12" Chrome 17 Ga.	43.83	

DOUBLE SLIP JOINT EXTENSION TUBES



- · Both ends useable
- 16" long

	(24 PER CASE)		
Item #	Description	Price	Stock
51-219	1-1/4" x 16" Chrome 20 Ga.	47.43	
51-220	1-1/2" x 16" Chrome 20 Ga.	60.30	

WITH DIE CAST NUTS

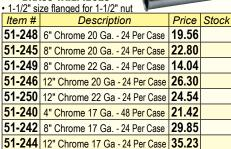
51-221	1-1/2" x 16" Chrome 22 Ga.	41.50	
W	ITH MAGNUM™ H	EAV	Y
PAT	TERN MACHINED	BRA	SS
ROD	NUTS (24 PER CASE -	1 PER	BOX)
		Price	
51-525	1-1/4" x 16" Chrome 17 Ga.	61.45	
51-526	1-1/2" x 16" Chrome 17 Ga.	65.28	

CHROME PLATED THREADED • Fine threads both ends **EXTENSION TUBES**

- Cut to required length
- Both ends useable • 24 Per Case

Item #	Description	Price	Stock
51-286	1-3/8" x 12" Chrome 20 Ga.	25.70	
51-288	1-1/4" x 6" Chrome 20 Ga.	14.91	
51-289	1-1/4" x 8" Chrome 20 Ga.	16.77	
51-280	1-1/4" x 12" Chrome 20 Ga.	22.92	
51-282	1-1/2" x 12" Chrome 20 Ga.	28.41	
51-276	1-1/4" x 12" Chrome 17 Ga.	28.08	
51-278	1-1/2" x 12" Chrome 17 Ga.	31.48	

FLANGED DIRECT CONNECT **BRASS TAILPIECES**



BRASS TRAP ARM



· 25 Per Case

Item #	Description	Price	Stock
50-195	1-1/2" x 12" Satin 17 Ga.	32.88	

MAGNUM™ END OUTLET SINKWASTE TEE WITH BAFFLE TEE AND **MACHINED BRASS NUT**



Item #	Description	Price	Stock
51-572	Slip Joint 17 Ga. Chrome	56.05	
51-543	Direct 17 Ga. Chrome	68.60	

DOUBLE FLANGED DIRECT CONNECT BRASS TAILPIECES

- Cut to size.
- · Both ends useable
- 1-1/2" double flanged for 1-1/2" nut



Item #	Description	Price	Stock
51-254	16" Chrome 22 Ga 25 Per Case	30.85	
51-255	16" Chrome 20 Ga 25 Per Case	35.28	
51-256	16" Chrome 17 Ga 24 Per Case	48.70	

(102EZ)

BRASS TUBULAR



TUBULAR AND SUPPLIES

20 GAUGE CHROMED BRASS DOUBLE SLIP JOINT COUPLINGS



• 25 Per Case

Item #	Description	Price	Stock
51-300	1-1/4" x 3" Die Cast Finish	27.51	
51-301	1-1/2" x 3" Die Cast Finish	25.08	

20 GAUGE **CHROMED BRASS** 45° ELBOW



• 25 Per Case

Item #	Description	Price	Stock
51-304	1-1/4" Die Cast Nut	31.25	
51-305	1-1/2" Machined Brass Nut	33.38	

20 GAUGE **CHROMED BRASS** 90° ELBOW



• 25 Per Case

Item #	Description	Price	Stock
51-302	1-1/4" Die Cast Nut	33.00	
51-303	1-1/2" Die Cast Nut	35.28	

1-1/2" x 8" FLANGED SATIN BRASS DISHWASHER TAILPIECE WITH 3/4" BRANCH

- · Solid brass nut
- · Regular style
- Brass tube
- · 25 per case

Item #	Description	Price	Stock
51-263	17 Gauge Tailpiece	69.33	
51-262	20 Gauge Tailpiece	67.48	
51-265	22 Gauge Tailpiece	39.53	

22 GAUGE PLAIN BRASS LONG BRANCH DISHWASHER TAILPIECE WITH 1/2" BRANCH

- · Long branch style
- Brass tube
- · Brass nuts
- 25 per case

Item #	Description	Price	Stock
51-273	1-1/2" x 6" Long Branch	27.03	
51-270	1-1/2" x 8" Long Branch	30.60	



- · Regular style
- Brass tube
- 25 per case

Item #	Description	Price	Stock
51-267	Dishwasher Tailpiece	64.95	



- · Long branch style
- · Brass tube
- · Brass nuts
- · 25 per case

Item #	Description	Price	Stock
51-264	Dishwasher Tailpiece	38.63	



- · Regular style
- Brass tube
- · Brass nuts
- 25 per case

Item #	Description	Price	Stock
51-268	Dishwasher Tailpiece	38.83	

20 GAUGE 1-1/4" x 6" THREADED SATIN BRASS LAVATORY BRANCH **CONDENSATE TAILPIECE** WITH 3/4" BRANCH

- Lavatory style
- · For condensation drain
- · Brass tube
- 25 per case

Item #	Description	Price	Stock
51-271	Condensate Tailpiece	35.25	

22 GAUGE 1-1/2" x 8" FLANGED

PLAIN BRASS DISHWASHER TAILPIECE WITH 1/2" BRANCH

- · Regular style
- Brass tube
- 25 per case

Item #	Description	Price	Stock
51-269	Dishwasher Tailpiece	56.08	

20 GAUGE 1-1/4" x 6" SLIP JOINT **SATIN BRASS LAVATORY BRANCH CONDENSATE TAILPIECE** WITH 3/4" BRANCH

- · Solid brass nut
- Lavatory style
- · For condensation drain
- · Brass tube
- 25 per case

Item #	Description	Price	Stock
51-272	Condensate Tailpiece	39.25	

TRUEBRO® LAVGUARD2® WHITE





HANDI LAV-GUARD INSULATION KIT

FINALLY, A COSMETICALLY APPEALING, DURABLE, HANDICAP LAVATORY INSULATION SYSTEM.

To satisfy current Federal mandated barrier-free and accessibility requirements, BOCA, ANSI and many state codes require that insulation must be applied over the hot water supply and waste piping under lavatories accessed by people with disabilities. These codes protect wheelchair users from being burned or sustaining injury from impact.

The Problem:

Until now, unsightly black extruded foam insulation with its poor fit and inadequate means of securing has been, for lack of a better product, the usual specification of architects and mechanical engineers. Even the most experienced insulator or plumber becomes frustrated with its time-consuming application and poor appearance.

The Solution:

The Handi Lav-Guard kit is a unique, fully molded, flexible vinyl insulation system which cushions impact and is an excellent insulator against burns. Its neutral white color blends nicely into the scheme of any restroom. The Handi Lav-Guard kit is an attractive, durable insulation system that meets virtually all building codes and aesthetic standards.

- · Fast-installing antimicrobial molded undersink safety covers for ADA accessibility compliance
- · Built in fasteners are quick, strong, and reusable
- Tear-to-fit trimming feature eliminates the need for tools

Item #		Price	
14-912	White LavGuard Complete	98.68	

TUBULAR

MAGNUM™

HEAVY PATTERN MACHINE BRASS ROD SLIP JOINT NUTS WITH LEAK-FREE PREMIUM WASHER

Our nut is machined from brass rod stock, not cast. There are never any casting irregularities. The six large sides give your wrench a no slip surface with a much heavier, better chrome plating than die cast or cast brass. Buffed to a "clean" shine, this superior slip joint nut is another quality product of Hodesco. All Magnum™ traps also with premium polythermal washers.

Nuts packed 12 sets per heavy corrugated box and slip joint washers are included

SOLD 12 PER BOX ONLY

Item #	Description	Price	Stock
51-627	1-1/4" Chrome Plated Slip Nut	10.92	
51-631	1-1/2" Chrome Plated Slip Nut	13.65	

HEAVY DUTY MALE CAST BRASS GROUND JOINT CONNECTION TRAP ADAPTERS

SOLD 6 PER BOX ONLY

 For connecting drain trap to wall or floor outlet pipe • Includes brass ferrule with heavy cast brass nut

Item #	Description	Price	Stock
51-353	1-1/4" x 1-1/4" MIP	14.22	
51-354	1-1/4" x 1-1/2" M x SWT	19.41	
51-355	1-1/2" x 1-1/2" M x SWT	18.60	
51-397	1-1/2" Solid Brass Ferrule Only	2.70	

HEAVY DUTY FEMALE CAST BRASS GROUND JOINT CONNECTION TRAP ADAPTERS

SOLD 6 PER BOX ONLY

- For connecting drain trap to wall or floor outlet pipe
- · Includes brass ferrule with heavy cast brass nut

Item #	Description	Price	Stock
51-350	1-1/4" x 1-1/4" FIP	16.41	
51-351	1-1/4" x 1-1/2" FIP	19.29	
51-352	1-1/2" x 1-1/2" FIP	16.41	
51-397	1-1/2" Solid Brass Ferrule Only	2.70	

CHROME PLATED DIE CAST SLIP NUT



SOLD 12 PER BOX ONLY

	0010 12 1 211 2011 01121						
Item #	Description	Price	Stock				
51-33	1-1/4" O.D. x 1-1/4" IPS	3.93					
51-33	1-1/2" O.D. x 1-1/2" IPS	6.42					
51-33	1-1/4" O.D. x 1-1/2" IPS	6.75					

CAST BRASS SLIP NUT 51-322





	1401	•	1
Item #	Description O.D. x IPS	Price	Stock
51-317	1-3/8" x 1-1/4" Chrome Plated Brass	5.46	
51-319	1-3/8" x 1-1/2" Chrome Plated Brass	6.69	
51-320	1-1/4" x 1-1/4" Plain Brass	5.49	
51-340	1-1/4" x 1-1/4" Chrome Plated Brass	6.69	
51-329	1-1/4" x 1-1/2" Chrome Plated Brass	6.69	
51-341	1-1/2" x 1-1/2" Chrome Plated Brass	7.32	
51-322	1-1/2" x 1-1/2" Plain Brass	6.42	
51-332	2" x 2" Chrome Plated Brass	10.05	


PREMIUM LEAK-FREE POLYTHERMAL RUBBER **BEVELED SLIP JOINT WASHERS**



- · Has a better flex fatigue resistance than traditional rubber washers to hold its shape longer
- · Offers improved resistance to oil, chemicals and water
- Plastic will not dry out and crack
 Takes the flexibility of rubber and combines it with the newest in plastics technology to create the latest advance in leak free technology
- Vibration resistant
- Resistant versus sulfuric acid & sulfuric chloromine

Item #	Description	Price	Stock
51-392	1-1/2"-25 Per Pkg Priced Ea.	1.32	
51-393	1-1/4"-25 Per Pkg Priced Ea.	1.32	
51-396	1-1/4" x 1-1/2"-25 Per Pkg Priced Ea.	1.44	

EXTRA HEAVY SQUARE CUT SILICONE COATED RUBBER **SLIP JOINT WASHERS**



1-5/16" x 1-3/4" x 1/8" **TAILPIECE**





 Rul 	bber	with	two	layers	of	fabrio	0

Item #	Description	Price	Stock
52-150	Tailpiece Gasket	1.41	
	25 Per Pkg Priced Ea.		

"SLIP-NOT" NECK **TAILPIECE GASKET**

 Neck fits inside wall of tailpiece

SOLD 25 PER PACKAGE ONLY

Item #	Description	Price	Stock
52-151	1-1/2" Clear Plastic	.75¢	
52-149	1-1/2" Blue Rubber	1.05	
51-592	1-1/2" "Soft" Premium Clear	1.65	

PLASTIC SLIP JOINT WASHERS



Item #	Description	Price	Stock
56-212	1-1/2" x 1-1/4" O.D.	.90¢	
	25 Per Pkg Priced Ea.		

WHITE PLASTIC SHALLOW FLANGE



Item #	Description	Price	Stock
36-184	1-1/2" IPS - 20 Per Pkg Priced Ea.	1.41	

CHROME STEEL SHALLOW FLANGE



• 144 per case

Item #		Price	
51-370	1-1/2" IPS - 12 Per Pkg Priced Ea.	2.01	

"HAN-TITE" SOFT **SLIP JOINT** WASHER



Item #			Stock
51-595	1-1/4" O.D 25 Per Pkg Priced Ea.	.96¢	
51-597	1-1/2" O.D 25 Per Pkg Priced Ea.	.96¢	

CHROME STEEL BOX STYLE EXTRA DEEP FLANGE



Item #	Description	Price	Stock
51-374	1-1/4" O.D 5 Per Pkg Priced Ea.	4.17	
51-375	1-1/2" O.D 5 Per Pkg Priced Ea.	4.17	
51-378	1-1/2" IPS - 5 Per Pkg Priced Ea.	4.17	

CHROME STEEL DEEP FLANGE



Item #		Price	
51-372	1-1/4" O.D - 12 Per Pkg Priced Ea.	2.70	
	1-1/2" O.D 12 Per Pkg Priced Ea.		

BEVELED PLASTIC GROUND JOINT WASHERS



Item #		Price	Stock
56-211	1-1/2" O.D 25 Per Pkg Priced Ea.	.69¢	
51-391	1-1/4" O.D 25 Per Pkg Priced Ea.	.69¢	

TUBULAR PLASTIC



TUBULAR AND SUPPLIES



· 2 nuts less adapter **SOLD 25 PER CASE ONLY**

Item #	Description	Price	Stock
56-099	PVC - Bagged Individually	5.01	

1-1/2" O.D. COMBO PVC **POLY "P" TRAP** WITH COMBO ADAPTER



- Combo traps are furnished complete with 3 nuts, reducing washer and outlet adapter to Schedule 40 glue joint.
- · Plastic products can be tightened by hand
- Do not use pipe joint compound
- · With plastic nuts & adapter SOLD 25 PER CASE ONLY

Item #	Description	Price	Stock
56-103	PVC - Bagged Individually	6.27	

dearborn brass 1-1/2" O.D. COMBO **POLY "P" TRAP**



· Individually bagged

· With plastic nuts & adapter

- Combo traps are furnished complete with 3 nuts, reducing washer and outlet adapter to Schedule 40 glue joint.
- · Plastic products can be tightened by hand
- Do not use pipe joint compound

Item #	Description	Price	Stock
56-107	1-1/2" OD Combo "P" Trap	6.42	

1-1/2" O.D. COMBO PVC **POLY "P" TRAP**



- · With plastic nuts & adapter
- · Combo traps are furnished complete with 3 nuts, reducing washer and outlet adapter to Schedule 40 glue joint.
- Plastic products can be tightened by hand
- · Do not use pipe joint compound

1 PER BOX 25 PER CASE

Price Stock Item # Description 56-100 7.86 **Boxed PVC**

1-1/4" O.D. WITH DEEP FLANGE **POLY "P" TRAP**



- 2 nuts
- · 2 washers
- · Deep flange

Item #

25 PER CASE Price Stock Description 56-104 10.47 Bagged With Deep Flange

1-1/2" O.D. WITH 3-PIECE ADAPTER **POLY "P" TRAP** WITH PVC ARM



· Polypropylene "J" bends with PVC arm

regular reducing washer

1 PER BOX 25 PER CASE

· Fully reversable J-bend

Item # Description Price Stock **56-241 Boxed** "P" Trap 3 Pc. Adapter 8.76

1-1/2" O.D. COMBO ABS-BLACK



- Combo traps are furnished complete with 3 nuts, reducing washer and outlet adapter to Schedule 40 glue joint.
- · Plastic products can be tightened by hand
- · Do not use pipe joint compound

SOLD 25 PFR **CASE ONLY**

Item #	Description	Price	Stock
57-103	Bagged ABS Trap	6.27	

1-1/2" O.D. COMBO ABS **POLY "P" TRAP**



- Combo traps are furnished complete with 3 nuts, reducing washer and outlet adapter to Schedule 40 glue joint.
- Plastic products can be tightened by hand
- Do not use pipe joint compound

1 PER BOX 25 PER CASE

1 PER BOX

Item #	Description	Price	Stock
57-100	Boxed ABS Trap	7.47	

1-1/2" O.D. COMBO **ABS—BLACK ADAPTER POLY "P" TRAP**



- · With plastic nuts & adapter
- · Combo traps are furnished complete with 3 nuts, reducing washer and outlet adapter to Schedule 40 glue joint.
- Plastic products can be tightened by hand
- Do not use pipe joint compound

SOLD 50 PER **CASE ONLY**

Item #	Description	Price	Stock
56-108	Boxed ABS Trap	6.42	

DISPOSER KIT



1 PER BOX 25 PER CASE

Item #	Description	Price	Stock
56-240	Boxed Poly Disposer Kit	14.55	

1-1/2" O.D. WHITE PVC **COMBO DISPOSER HOOK-UP** 6' **POLYTHERMAL LEAK-FREE** 14" 1 PER BOX 25 PER CASE

Item # Price Stock Description 56-121 18.00 Boxed White PVC Kit

1-1/2" O.D. PVC **TELESCOPIC DISPOSAL WASTE**



1 PER BOX 25 PER CASE

Item # Price Stock Description 56-239 **Boxed** Disposal Waste 20.91



TUBULAR PLASTIC



1 PFR BOX 25 PER CASE

Item #	Description	Price	Stock
56-235	Boxed Twin Waste	18.36	



Item #	Description	Price	Stock
56-236	Boxed Twin Waste	18.36	



· Furnished with combination slip joint or direct-connect inlets with sanitary baffle tees

Item #	Description	Price	Stock
56-200	Boxed White PVC 16"	16.11	
57-200	Boxed Black ABS 16"	16.11	
56-218	White PVC 16" Direct Conn Only	14.46	

1-1/2" O.D. PVC **TELESCOPIC**

JBULAR PLASTIC

CENTER WASTE UNIVERSAL CONNECT



1 PER BOX - 25 PER CASE

Item #	Description	Price	Stock
56-238	Boxed Center Waste	19.65	

1-1/2" O.D. PVC **TELESCOPIC CENTER WASTE**

DIRECT CONNECT



1 PER BOX - 25 PER CASE

Item #	Description	Price	Stock
56-237	Boxed Center Waste	18.96	

1-1/2" x 16" WHITE PVC **CENTER OUTLET CONTINUOUS WASTE**



Item	#	Description	Price	Stock
56-20)1	Boxed Continuous Waste	19.56	

1-1/2" O.D. **FLANGED TAILPIECE**



25 PER BOX

Item #	Description	Price	Stock
56-222	White PVC 8"	3.48	
56-223	White PVC 12"	4.41	
56-224	White PVC 16" Double Flanged	6.72	
57-224	Black ABS 16" Double Flanged	6.72	



Item #	Description	Price	Stock
56-252	1-1/4" x 6"	7.41	
56-242	1-1/2" x 6"	4.41	
56-243	1-1/2" x 8"	5.22	
56-244	1-1/2" x 12"	6.18	

END OUTLET CONTINUOUS **WASTE TEE** WITH 8" TAILPIECE



1 PER BOX – 25 PER CASE

· Furnished with combination slip joint or direct-connect inlets with sanitary baffle tees

Item #	Description	Price	Stock
56-203	Boxed Baffle Tee Only	19.92	

DOUBLE SLIP EXTENSION TUBE



Black ABS 1-1/2" X 16"

9.90

1-1/2" O.D. WHITE PVC COMBO **WASTE ARM**





1 PER BOX - 25 PER CASE

Item #	Description	Price	Stock
56-205	White PVC 15" Waste Arm	9.03	

1-1/2" O.D. x 11-1/2" WHITE PVC **DOUBLE OFFSET**





Item #	Description	Price	Stock
56-227	11-1/2" Long PVC Double Offset	17.61	

57-226

TUBULAR PLASTIC

U^C

TUBULAR AND SUPPLIES





25 PER BOX

Item #	Description	Price	Stock
56-232	5/8" O.D.	5.58	
56-233	7/8" O.D.	5.58	





25 PER BOX

Item #	Description	Price	Stock
56-231	5/8" O.D.	12.36	
56-230	7/8" O.D.	12.36	



1 PER BOX - 15 PER CASE

ı		TTERBOX TOTERONOE		
	Item #	Description	Price	Stock
	56-245	Boxed 1/2" SPT	22.08	
	56-246	Boxed 3/4" SPT	20.31	

COMBO PVC "S" TRAP



1-1/2" with marvel adapter
 1 PER BOX - 25 PER CASE

Item #	Description	Price	Stock
56-124	Boxed 1-1/4" O.D. PVC	25.95	
56-120	Boxed 1-1/2" O.D. PVC	25.95	

1-1/2" O.D. PVC





1 PER BOX - 25 PER CASE

Item #	Description	Price	Stock
56-111	With Sch. 40 Glue Outlet	12.03	

DWV SWIVEL 1-1/2" "P" TRAP - PVC



1 PER BOX - 25 PER CASE

Item #	Description	Price	Stock
56-109	DWV Swivel 1-1/2" "P"Trap	14.25	

FLEXI-DRAIN SLIP EXTENSIONS PLASTIC



56-305

 Easy way to hook up drains that don't line up

Item #	Description	Price	Stock
56-408	1-1/4" x 9"—Slip joint	8.16	
56-410	1-1/2" x 12"—Slip joint	8.91	

7" POLY DISPOSER ELBOW WITH GASKET



Item #		Price	
53-322	Disposer Elbow with Gasket	12.96	

E-Z NUT WITH WING



- The E-Z Nut is designed for hand tightening without tools. This is a distinct advantage particularly in confined spaces. The E-Z Nut's extra depth provides additional thread contact to prevent skipping.
- 25 per bar coded display package
- Priced per each
 SOLD 25 PER PACKAGE ONLY

Item #	Description	Price	Stock
56-250	1-1/2" EZ Nut	.93¢	

TUBULAR PVC SLIP ELBOW WITH PREMIUM POLYTHERMAL LEAK-FREE WASHERS

56-303
• 6 per bar coded display box

• 25 per case

•			
Item #	Description	Price	Stock
56-303	Slip 90° Ell	6.93	
56-305	Slip 45° Ell	7.41	

1-1/2"
TUBULAR PVC
STRAIGHT
COUPLING



WITH PREMIUN

· 6 per bar coded display box

• 25 per case

Item #	Description	Price	Stock
56-301	Straight Coupling	6.93	

TUBULAR PLASTIC SLIP NUT



- 25 per bar coded display package
- Priced per each

SOLD 25 PER PACKAGE ONLY

Item # Description		Price	Stock	
56-2°	15	PVC White 1-1/4" O.D.	1.59	
56-2°	10	PVC White 1-1/2" O.D.	.84¢	



SUPPLY STOPS

SOLID BRASS IPS X COMPRESSION STRAIGHT STOP WITH CELCON STEM







IPS X COMPRESSION STRAIGHT STOP WITH CELCON STEM

G BRASSCRAFT E N E R I c



Item #	Description	Price	Stock
30-100	Chrome Plated 3/8" IPS x 3/8" O.D. Comp	13.92	
30-101	Chrome Plated 1/2" IPS x 3/8" O.D. Comp	13.92	
30-801	Polished Brass 1/2" IPS x 3/8" O.D. Comp	7.98	
30-102	Chrome Plated 1/2" IPS x 1/2" O.D. Comp	14.94	

SOLD 5 BOXES PER SLEEVE ONLY

Item #	Description - INDIVIDUALLY BOXED!!	Price	Stock
30-210	Chrome Plated 3/8" IPS x 3/8" O.D. Comp (OR10C)	27.00	
30-211	Chrome Plated 1/2" IPS x 3/8" O.D. Comp (OR12C)	25.35	

SOLID BRASS SWEAT X COMPRESSION STRAIGHT STOP WITH BRASS STEM



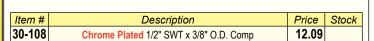




SOLID BRASS SWEAT X COMPRESSION STRAIGHT STOP WITH BRASS STEM

GENERIC





SOLD 5 BOXES PER SLEEVE ONLY

Item #	Description - INDIVIDUALLY BOXED!!	Price	Stock
30-244	Rough Brass 1/2" SWT x 1/4" O.D. Comp (R04R)	32.35	
30-242	Chrome Plated 1/2" SWT x 1/4" O.D. Comp (R04C)	33.95	
30-208	Chrome Plated 1/2" SWT x 3/8" O.D. Comp (R14C)	23.07	

SOLID BRASS COMPRESSION X COMPRESSION STRAIGHT STOP WITH CELCON STEM



GENERI







COMPRESSION X COMPRESSION STRAIGHT STOP WITH CELCON STEM



Item #	Description	Price	Stock
30-106	Rough Brass 5/8" O.D. Comp x 3/8" O.D. Comp.	12.15	
30-112	Chrome Plated 3/8" O.D. Comp x 3/8" O.D. Comp.	14.07	
30-105	Chrome Plated 5/8" O.D. Comp x 3/8" O.D. Comp.	11.22	
30-107	Chrome Plated 5/8" O.D. Comp x 1/2" O.D. Comp.	15.00	
30-805	Polished Brass 5/8" O.D. Comp x 3/8" O.D. Comp.	14.76	
30-414	Chrome Plated 5/8" O.D. x 7/16" Slip Joint	5.07	

SOLD 5 BOXES PER SLEEVE ONLY

It	em #	Description - INDIVIDUALLY BOXED!!	Price	Stock
30	0-206	Rough Brass 5/8" O.D. Comp x 3/8" O.D. Comp. (OCR14R)	21.72	
30	0-205	Chrome Plated 5/8" O.D. Comp x 3/8" O.D. Comp. (OCR14C)	19.68	
30	0-207	Chrome Plated 5/8" O.D. Comp x 1/2" O.D. Comp. (OCR34C)	31.55	
30	0-213	Chrome Plated 5/8" O.D. Comp x 7/16" SJ Comp. (O3345C)	29.80	





Brass 🏖 Craft

SOLID BRASS

SUPPLY STOPS



TUBULAR AND SUPPLIES

SOLID BRASS
IPS X COMPRESSION
ANGLE STOP
WITH CELCON STEM





GENERIC



SOLID BRASS
IPS X COMPRESSION
ANGLE STOP
WITH CELCON STEM





Item #	Description	Price	Stock
30-130	Chrome Plated 3/8" IPS x 3/8" O.D. Comp	10.65	
30-830	Polished Brass 3/8" IPS x 3/8" O.D. Comp	7.98	
30-165	Chrome Plated 1/2" IPS x 1/4" O.D. Comp	21.54	
30-131	Chrome Plated 1/2" IPS x 3/8" O.D. Comp	13.50	
30-831	Polished Brass 1/2" IPS x 3/8" O.D. Comp	7.98	
30-410	Chrome Plated 1/2 IPS x 7/16" Slip Joint	3.90	

SOLD 5 BOXES PER SLEEVE ONLY

Item #	Description - INDIVIDUALLY BOXED!!	Price	Stock
30-230	Chrome Plated 3/8" IPS x 3/8" O.D. Comp (OR15C)	23.70	
30-265	Chrome Plated 1/2" IPS x 1/4" O.D. Comp (OR07C)	25.25	
30-231	Chrome Plated 1/2" IPS x 3/8" O.D. Comp (OR17C)	21.51	
30-233	Chrome Plated 1/2" IPS x 7/16" Slip Joint (O3301C)	18.09	

SOLID BRASS
SWEAT X COMPRESSION
ANGLE STOP
WITH BRASS STEM





G E N E R I



SOLID BRASS SWEAT X COMPRESSION ANGLE STOP WITH BRASS STEM





Item #	Description	Price	Stock
30-140	Chrome Plated 1/2" SWT x 3/8" O.D. Comp	13.86	
30-141	Rough Brass 1/2" SWT x 3/8" O.D. Comp	20.58	

SOLD 5 BOXES PER SLEEVE ONLY

Item #	Description	Price	Stock
30-214	Rough Brass 1/2" SWT x 1/4" O.D. Comp (R09R)	28.68	
30-212	Chrome Plate 1/2" SWT x 1/4" O.D. Comp (R09C)	25.13	
30-240	Chrome Plated 1/2" SWT x 3/8" O.D. Comp (R19C)	20.01	
30-241	Rough Brass 1/2" SWT x 3/8" O.D. Comp (R19R)	17.82	

SOLID BRASS
COMPRESSION X COMPRESSION
ANGLE STOP
WITH CELCON STEM





GENERI



SOLID BRASS
COMPRESSION X COMPRESSION
ANGLE STOP
WITH CELCON STEM





Item #	Description	Price	Stock
30-136	Rough Brass 5/8" O.D. Comp x 3/8" O.D. Comp	12.00	
30-166	Chrome Plated 5/8" O.D. Comp x 1/4" O.D. Comp	12.03	
30-135	Chrome Plated 5/8" O.D. x 3/8" O.D.	11.79	
30-337	Chrome Plated 5/8" O.D. x 3/8" O.D. with brass stem	9.81	
30-137	Chrome Plated 5/8" O.D. Comp x 1/2" O.D. Comp	7.95	
30-935	Polished Brass 5/8" O.D. Comp x 3/8" O.D. Comp	16.23	

SOLD 5 BOXES PER SLEEVE ONLY

Item #	Description - INDIVIDUALLY BOXED!!	Price	Stock
30-236	Rough Brass 5/8" O.D. Comp x 3/8" O.D. Comp (OCR19R)	18.66	
30-266	Chrome Plated 5/8" O.D. Comp x 1/4" O.D. Comp (OCR09C)	32.50	
30-235	Chrome Plated 5/8" O.D. Comp x 3/8" O.D. Comp (OCR19C)	19.68	
30-237	Chrome Plated 5/8" O.D. Comp x 1/2" O.D. Comp (OCR39C)	25.86	
30-238	Chrome Plated 5/8" O.D. Comp x 7/16" Slip Joint (O3341C)	13.77	

Brass & Craft





-	NEW	

Item #

30-167

30-168

Ite	m #	Description	Price	Stock
31-	180	Seat Washer	2.55	

SOLID BRASS CPVC WELD INLET X COMPRESSION ANGLE STOP WITH CELCON STEM



· Box Qty of 5, priced each CHROME PLATED

Item #	Description	Price	Stock
30-180	1/2" CPVC x 3/8" O.D. Comp	26.16	





• Box Qty of 5, priced each CHROME PLATED

Item #	Description	Price	Stock
30-190	1/2" CPVC x 3/8" O.D. Comp	22.86	







SOLID BRASS CPVC WELD INLET X COMPRESSION **ANGLE STOP** WITH CELCON STEM



· Box Qty of 5, priced each CHROME PLATED

Item #	Description	Price	Stock
30-280	1/2"CPVC x 3/8" O.D. Comp	31.63	

ADD-A-LINE **FULL-SLIP BALL VALVE TEE**



- · Female sweat trunks, brazed saddle branches - no worries when soldering
- · Adding water lines has never been easier, perfect for adding humidifiers, dishwashers, ice makers or any new waterline

Item #	Description	Price	Stock
71-540	1/2" SWT Tee x 1/4" O.D. Comp	52.05	
71-541	3/4" SWT Tee x 1/4" O.D. Comp	58.63	

PEX CHROME PLATED BRASS 1/2 BARB X 3/8 COMP STOPS



· Fits Pex cross-linked polyethylene tubing Pex fittings NOT interchangeable with current polybutylene pipe insert fittings and crimp rings Description

Angle Stop (Box Qty 10)

Straight Stop (Box Qty 10)







Price Stock

14.19

16.32

(CR1901DVS-C)

(CR1901DUS-R)















Item #	Description	Price	Stock
30-159	Straight Stop	47.28	
30-160	Angle Stop	47.28	



COMPRESSION DUAL ANGLE STOP FOR SINK/DISHWASHER **SUPPLY WITH CELCON STEM**

Item #	Description	Price	Stock
30-254	5/8" O.D. Comp Inlet x	71.18	
	3/8" O.D. Comp Outlet Chrome		
30-250	5/8" O.D. Comp Inlet x	68.80	
	3/8" O.D. Comp Outlet Brass		
30-251	5/8" O.D. Comp Inlet x 3/8" x	68.80	
	1/4 O.D. Comp Outlet Brass		





- · Solid brass
- · Celcon stem
- Tray pack of 5, priced each

ROUGH BRASS

Item #	Description	Price	Stock
30-273	1/2" PEX x 3/8" x 3/8" O.D	46.43	

THREE WAY SUPPLY STOP WITH CELCON STEM





 Solid brass Celcon stem

0010011			
Item #	Description	Price	Stock
	Rough Brass		
30-475	1/2" IPS x 3/8" OD x 3/8" OD	15.57	
30-476	1/2" IPS x 3/8" OD x 1/4" OD	13.47	
	Chrome Plated		
30-171	5/8"OD Comp x 3/8"OD x 3/8"OD	17.61	

Brass & Craft



- · Solid brass
- · Celcon stem
- Tray pack of 5, priced each

and)	INDIVID BOX	

BOXED!

(CR190/LR-R)

Item #	Description	Price	Stock
30-270	Rough Brass 1/2"Swt x 3/8"OD	41.73	
	x3/8"OD		
30-272	Rough Brass 5/8"OD Comp x	42.28	
	3/8"OD x3/8"OD		
30-169	Chrome Plated 5/8"OD Comp x	42.28	
	3/8"OD x 1/4"OD		

ADD-A-LINE **FULL-SLIP BALL VALVE TEE**

COMPRESSION



- · Female sweat trunks, brazed saddle branches - no worries when soldering
- · Adding water lines has never been easier, perfect for adding humidifiers, dishwashers, ice makers or any new waterline

Item #	Description	Price	Stock
71-542	5/8"OD Comp Tee x1/4"OD Comp	73.90	
71-543	7/8"OD Comp Tee x1/4"OD Comp	91.13	

ADD-A-LINE **FULL-SLIP BALL VALVE TEE**

SWEAT X MIP



- Female sweat trunks, brazed saddle branches - no worries when soldering
- Adding water lines has never been easier, perfect for adding humidifiers, dishwashers, ice makers or any new waterline

Item #	Description	Price	Stock
71-545	3/4" SWT Tee x 1/2" MIP	50.30	

SHOME QUARTER TURN TEN YEAR GUARANTEED SUPPLY STOPS

TUBULAR AND SUPPLIES



- Forged Brass Construction Anti-Seize Ball System
- Double O-Ring Stem Seal
 Ten Year Guarantee
- Ergonomic Oval Handle
 Teflon Packings
- Certified to Exceed NSF Standards 61, Section 9
- Brass Ferrules
 UPC/IAPMO/CSA Approved
- Factory ISO Quality System Certified
- Individually Boxed
 Five Boxes Per Sleeve
- 120 Boxes Per Case

Inside & Out

The best stop in the business







			$\overline{}$
Item #	Description	Price	Stock
30-735	5/8" (1/2" Nom) OD Inlet x 3/8" OD Outlet	14.31	
30-685	5/8" OD Inlet x 3/8" OD Outlet AB1953 Compliant	21.72	
30-766	5/8" (1/2" Nom) OD Inlet x 1/4" OD Outlet	16.29	
30-737	5/8" (1/2" Nom) OD Inlet x 7/16" Slip Joint	19.68	

CHROME PLATED FORGED BRASS **QUARTER TURN BALL PATTERN** STRAIGHT STOPS

INDIVIDUALLY BOXED **SOLD 5 BOXES** PER SLEEVE ONLY



Item #	Description	Price	Stock
30-705	5/8" OD (1/2" Nom)	14.31	
	x 3/8" OD Outlet		
30-665	5/8" OD x 3/8" OD Outlet AB1953 Compliant	21.72	



CHROME PLATED FORGED BRASS QUARTER TURN BALL

PATTERN STOPS



INDIVIDUALLY BOXED SOLD 5 BOXES PER SLEEVE ONLY

Item #	Description	Price	Stock
30-771	5/8" Comp x 3/8" OD x 3/8" OD	22.71	
30-772	5/8" Comp x 3/8" OD x 1/4" OD	22.71	

<u> ŠĬŎŴE</u>

CHROME PLATED FORGED BRASS QUARTER TURN BALL PATTERN ANGLE STOPS



INDIVIDUALLY BOXED **SOLD 5 BOXES PER SLEEVE ONLY**

Item #	Description	Price	Stock
30-730	3/8" IPS Inlet x 3/8" OD Outlet	14.31	
30-731	1/2" IPS Inlet x 3/8" OD Outlet	13.41	



CHROME PLATED FORGED BRASS QUARTER TURN BALL PATTERN STRAIGHT STOPS



INDIVIDUALLY BOXED SOLD 5 BOXES PER SLEEVE ONLY

Item #	Description	Price	Stock
30-700	3/8" IPS Inlet x 3/8" OD Outlet	14.31	
30-701	1/2" IPS Inlet x 3/8" OD Outlet	13.41	



CHROMED PLATED FORGED BRASS **QUARTER TURN STRAIGHT STOP RETRO VALVE 3/8" OD**



Item #	Description	Price	Stock
30-722	3/8" OD Retro Valve	19.23	



Description

14.31

15.72

30-740 1/2"Nom Swt In x 3/8" OD Out Angle

30-708 1/2"Nom Swt In x 3/8"OD Out Straight

CHROME PLATED FORGED BRASS QUARTER TURN BALL					
PATTERN STOPS)-780			
30-790	INDIVIDUA BOXED SOLD 5 BO ER SLEEVE	XES			
Item # Description	Price S	Stock			
30-780 1/2" CPVC x 3/8" OD Out Angle	17.52				

30-790 1/2" CPVC x 3/8" OD Out Straight 17.52



Item #	Description	Price	Stock
30-767	1/2" BARB X 3/8" OD Out Angle	14.31	
30-768	1/2" BARB X 3/8" OD Out Straight	14.31	
30-769	1/2" Pex X 1/2" Pex Straight	17.52	

TUBULAR AND SUPPLIES



BRASS CRAFT KWIK TURN QUARTER TURN SUPPLY STOPS



(KT3341C)

CHROME PLATED FORGED BRASS

QUARTER TURN ANGLE STOPS



Item #	Description	Price	Stock
30-535	5/8"(1/2"Nom)OD In x 3/8"OD Out	27.54	
30-566	5/8"(1/2"Nom)OD In x 1/4"OD Out	41.13	
30-538	5/8"(1/2"Nom)OD In x 7/16"	36.18	
	Slip Joint		



CHROME PLATED FORGED BRASS QUARTER TURN BALL PATTERN STRAIGHT STOPS



Item #	Description	Price	Stock
30-505	5/8"OD(1/2"Nom)In x 3/8"OD Out	26.25	
30-564	5/8" OD (1/2"Nom) In x 7/16"	40.20	
	Slip Joint		









- Prevents leaks
- Forged brass construction
- Quarter turn ball system
- Certified to exceed NSF standards 61, section 9 - low lead by IAPMO
- UPC IAPMO approved
- Double O-ring stem seal
- Brass ferrules
- ISO certified quality
- Satisfaction guaranteed
- •60 per case











INDIVIDUALLY

BOXED

SOLD 5 BOXES PER SLEEVE ONLY

CHROME PLATED FORGED BRASS

QUARTER TURN BALL PATTERN

STRAIGHT STOPS



(KTR10C)



Brass & Craft @ @ (KTBRPX19C)
(KTBRPX14C)

KWIK TURN™

CHROME PLATED FORGED BRASS QUARTER TURN STOPS



Item #	Description	Price	Stock
30-567	1/2" Pex Barb X 3/8" OD Outlet	33.35	
	Angle Stop		
30-568	1/2" Pex Barb X 3/8" OD Outlet	34.33	
	Straight Stop		

SOLD 5 BOXES PER SLEEVE ONLY



(KTR17C) (KT3301C)

CHROME PLATED FORGED BRASS QUARTER TURN ANGLE STOPS

INDIVIDUALLY BOXED SOLD 5 BOXES PER SLEEVE ONLY



Item #	Description	Price	Stock
30-530	3/8" IPS Inlet x 3/8" OD Outlet	25.40	
30-531	1/2" IPS Inlet x 3/8" OD Outlet	25.40	
30-533	1/2" IPS Inlet x 7/16" Slip Joint	27.38	



Item #

30-551







Price Stock

Brass 🛊 Craft 🏵 🖺 🕲.



KWIK TURN™ PUSH CONNECT CHROME PLATED FORGED BRASS

QUARTER TURN STOPS



30-526
30-528



Item #	Description	Price	Stock
30-526	1/2" Push Connect x 1/4" OD Angle Stop	37.58	
30-528	1/2" Push Connect x 3/8" OD Angle Stop	29.30	
30-548	1/2" Push Connect x 3/8" OD Straight Stop	30.88	

Brass & Craft & Q.

CHROME PLATED FORGED BRASS QUARTER TURN ANGLE STOPS



Item #	=		Stock
30-540	1/2" Nom Swt In x 3/8" OD Out	29.85	



Description **30-550** 3/8" IPS Inlet x 3/8" OD Outlet **25.40**

1/2" IPS Inlet x 3/8" OD Outlet **25.40**



Item #	Description	Price	Stock
30-508	1/2" Nom Swt In x 3/8" OD Out	26.25	

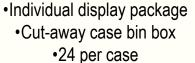
DAHL QUARTER TURN BALL PATTERN SUPPLY STOP



TUBULAR AND SUPPLIES



- Prevents leaks
- Hi-temp viton seats
 - Chrome plated







ROUGH BRASS



Item #	Description	Price	Stock
30-524	1/2" CPVC x CPVC Straight	52.63	

FORGED BRASS 30-543 (SHOWN) CPVC X O.D. **QUARTER TURN BALL PATTERN SUPPLY STOP** 30-521 (SHOWN)

Item #	Description	Price	Stock
30-543	1/2" CPVC x 3/8" OD CP Angle	28.78	
30-544	1/2" CPVC x 3/8" OD RB Angle	29.05	
30-521	1/2" CPVC x 3/8" OD CP Straight	30.40	
30-523	1/2" CPVC x 3/8" OD RB Straight	29.88	

CHROME PLATED FORGED BRASS QUARTER TURN QUICK GRIP STOPS 30-248 30-249



Item #	Description	Price	Stock
30-229	1/2" QG x 1/4" OD Angle Stop	52.48	
30-228	1/2" QG x 3/8" OD Angle Stop	44.25	
30-249	1/2" QG x 1/4" OD Straight Stop	54.40	
30-248	1/2" QG x 3/8" OD Straight Stop	44.25	

CHROME PLATED FORGED BRASS

IPS X O.D. ANGLE **QUARTER TURN BALL PATTERN SUPPLY STOP**





Item #	Description	Price	Stock
30-507	3/8" IPS Inlet x 3/8" OD Outlet	26.00	
30-502	1/2" IPS Inlet x 3/8" OD Outlet	26.00	
30-224	1/2" IPS Inlet x Hose	30.18	
30-227	1/2" IPS Inlet x 4/16 SJ Outlet	27.10	

CHROME PLATED BRASS IPS X O.D. STRAIGHT QUARTER TURN **BALL PATTERN SUPPLY STOP**



Item #	Description	Price	Stock
30-517	3/8" IPS Inlet x 3/8" OD Outlet	26.03	
30-512	1/2" IPS Inlet x 3/8" OD Outlet	28.10	
30-515	1/2" FIP Inlet x 1/2" OD Outlet	33.58	

ROUGH BRASS





Item #			Stock
30-525	1/2" PEX x PEX Straight Stop	25.05	
30-529	3/4" PEX x PEX Straight Stop	30.15	

CHROME PLATED

FORGED BRASS

1/2" SWEAT INLET ANGLE **QUARTER TURN BALL** PATTERN SUPPLY STOP



Item #	Description	Price	Stock
30-500	1/2" SWT Inlet x 3/8" OD Outlet	27.06	

CHROME PLATED FORGED BRASS 1/2" SWT INLET STRAIGHT QUARTER TURN BALL PATTERN



Item #	Description	Price	Stock
30-510	1/2" SWT x 3/8" OD	27.06	
30-514	1/2" SWT x 1/2" OD	28.53	

CHROME PLATED FORGED BRASS

QUARTER TURN STOPS





30-577

ILCITI II	Deddiption	1 1100	OLOGIN
30-575	3/8" PEX x 3/8" OD Angle Stop	28.98	
30-577	1/2" PEX x 3/8" OD Angle Stop	26.76	
30-576	3/8" PEX x 3/8" OD Straight Stop	30.48	
30-578	1/2" PEX x 3/8" OD Straight Stop	26.76	
30-527	1/2" PEX x 1/2" SWT Straight Stop	28.92	

CHROME PLATED BRASS O.D. X O.D. ANGLE **QUARTER TURN BALL PATTERN SUPPLY STOP**



Item #	Description	Price	Stock
30-509	5/8" OD Inlet x 1/4" OD Outlet	27.75	
30-501	5/8" OD Inlet x 3/8" OD Outlet	28.17	
30-503	5/8" OD Inlet x 1/2" OD Outlet	29.60	
30-223	5/8" OD Inlet x Hose	25.25	
30-226	7/16" SJ Inlet x 3/8" OD Outlet	34.38	

CHROME PLATED BRASS O.D. X O.D. STRAIGHT **QUARTER TURN BALL** PATTERN SUPPLY STOP



Item #	Description	Price	Stock
30-518	3/8" OD Inlet x 3/8" OD Outlet	30.20	
30-519	5/8" OD Inlet x 1/4" OD Outlet	27.58	
30-511	5/8" OD Inlet x 3/8" OD Outlet	28.17	
30-513	5/8" OD Inlet x 1/2" OD Outlet	27.28	

CHROME PLATED FORGED BRASS 1/4 TURN RETRO VALVE STRAIGHT



Item #	Description	Price	Stock
30-522	3/8" OD Female Comp x 3/8" OD	29.93	

DAHL QUARTER TURN BALL PATTERN SUPPLY STOP



- Prevents leaks
- Hi-temp viton seats
 - Chrome plated
- Individual display package
 - Cut-away case bin box •24 per case





CHROME PLATED FORGED BRASS IPS X O.D. **ANGLE QUARTER TURN BALL PATTERN SUPPLY STOP**





Item #	Description	Price	Stock
30-607	3/8" IPS Inlet x 3/8" OD Outlet	37.65	
30-602	1/2" IPS Inlet x 3/8" OD Outlet	34.50	
30-624	1/2" IPS Inlet x Hose	36.40	

CHROME PLATED BRASS IPS X O.D. STRAIGHT QUARTER TURN **BALL PATTERN SUPPLY STOP**








Item #	Description	Price	Stock
30-617	3/8" IPS Inlet x 3/8" OD Outlet	34.63	
30-612	1/2" IPS Inlet x 3/8" OD Outlet	38.78	

CHROME PLATED FORGED BRASS







Item #			Stock
30-677	1/2" PEX x 3/8" OD Angle Stop	29.38	
30-678	1/2" PEX x 3/8" OD Straight Stop	29.38	

CHROME PLATED FORGED BRASS

30-624

1/2" SWEAT INLET ANGLE **QUARTER TURN BALL PATTERN SUPPLY STOP**





Price Stock

CHROME PLATED FORGED BRASS 1/2" SWT INLET STRAIGHT QUARTER TURN BALL PATTERN









Item #	Description	Price	Stock
30-610	1/2" SWT x 3/8" OD	32.45	



Item #	Description	Price	Stock
30-622	3/8" OD Female Comp x 3/8" OD	40.03	

30-600 1/2" SWT Inlet x 3/8" OD Outlet 27.58 **CHROME PLATED BRASS**

Description

O.D. X O.D. ANGLE **QUARTER TURN BALL PATTERN SUPPLY STOP**

Item #



Item #	Description	Price	Stock
30-609	5/8" OD Inlet x 1/4" OD Outlet	33.83	
30-601	5/8" OD Inlet x 3/8" OD Outlet	30.83	
30-603	5/8" OD Inlet x 1/2" OD Outlet	48.08	
30-623	5/8" OD Inlet x Hose	38.28	
30-626	7/16" SJ Inlet x 3/8" OD Outlet	65.50	

CHROME PLATED BRASS O.D. X O.D. STRAIGHT **QUARTER TURN BALL PATTERN SUPPLY STOP**



Item #	Description	Price	Stock
30-618	3/8" OD Inlet x 3/8" OD Outlet	39.15	
30-619	5/8" OD Inlet x 1/4" OD Outlet	35.20	
30-621	5/8" OD Inlet x 3/8" OD Outlet	31.80	

CHROME PLATED FORGED BRASS QUARTER TURN QUICK GRIP STOPS







Item #	Description	Price	Stock
30-628	1/2" QG x 3/8" OD Angle Stop	54.43	
30-648	1/2" QG x 3/8" OD Straight Stop	72.28	

SUPPLY FLANGES AND PARTS



TUBULAR AND SUPPLIES

COMPRESSION BRASS FERRULE



SOLD 25 PER PACKAGE ONLY

Item #	Description	Price	Stock
72-486	1/4" OD	.42¢	
72-487	3/8" OD	.48¢	
72-488	1/2" OD	.57¢	
72-489	5/8" OD	1.35	
72-490	7/8" OD	2.04	

PLASTIC FERRULE DELRIN SLEEVE



SOLD IN PACKAGE QUANTITY ONLY

Item #	Description	Pkg Qty	Price	Stock
72-494	1/4" OD	100	.42¢	
72-495	3/8" OD	100	.48¢	
72-496	1/2" OD	25	.60¢	
72-233	5/8" OD	25	.81¢	

SOLID PLAIN BRASS THREE WAY IN-LINE SUPPLY ADAPTER

3/8" MALE COMP THREAD

3/8" FEMALE COMP THREAD

- 10 per box
- 1/4" branch for ice maker kit
- 3/8" branch for glass filler installation

Item #	Description	Price	Stock
31-204	1/4" Comp Branch	24.93	
31-203	3/8" Comp Branch	24.93	

STEEL FLANGE **CHROME PLATED SHALLOW FOR COPPER**

CHROME PLASTIC

SECTIONAL FLANGE

FOR COPPER

CHROME PLATED

HEAVY GAUGE STEEL

SECTIONAL FLANGE

WITH SPRING CLIP

FOR COPPER

Item #

70-662

70-663

70-664

70-666

70-667

Item #

70-351



Price Stock

2.46

2.79

3.18

4.08

5.94

Price Stock

12.03

STEEL FLANGE **CHROME PLATED SHALLOW**

FOR IRON PIPE



SOLD 25 PER PACKAGE ONLY

Item #	Description	Price	Stock
36-167	3/8" IPS	.66¢	
36-168	1/2" IPS	.66¢	
36-169	3/4" IPS	1.05	

POLYBUTYLENE-WHITE PLASTIC FLANGE



 Can be cut for split flange 		PACK	AGE ON	ILY	
Item #	Description		Price	Stock	
36-182	1/2" CC		.72¢		

ILCIII #	Description	r ny Qiy	FIICE	SIUCK
36-165	1/2" CC	50	.66¢	
36-166	3/4" CC	25	.66¢	

SOLD 12 PER BOX ONLY

Description

1/2" CC

3/4" CC

1" CC

1-1/2" CC

2" CC

12 PER BOX

Description

1/2" CC

Description | Pkg Oty Price Stock

SOLD IN PACKAGE QUANTITY ONLY

PLASTIC

SHALLOW **FLANGE**



SOLD 20 PER PACKAGE ONLY

Item #	Description	Price	Stock
36-185	2" IPS Shallow Flange	1.41	

CHROME PLASTIC SECTIONAL **FLANGE FOR IRON PIPE**



SOLD IN PACKAGE QUANTITY ONLY

Item #	Description	Pkg Qty	Price	Stock
70-650	1/2" IPS	12	2.46	
70-651	3/4" IPS	12	2.79	
70-652	1" IPS	6	3.18	
70-653	1-1/4" IPS	6	3.96	
70-654	1-1/2" IPS	2	4.23	
70-655	2" IPS	2	8.19	
70-656	2-1/2" IPS	2	13.20	

CHROME PLATED STEEL FLANGE DEEP



SOLD 25 PER PACKAGE ONLY

Item #	Description	Price	Stock
36-175	5/8" OD	1.23	
36-176	3/8" IPS	1.83	
36-177	1/2" IPS	2.82	

CHROME PLATED HEAVY GAUGE STEEL SECTIONAL FLANGE

WITH SPRING CLIP





Item #	Description	Price	Stock
70-361	1/2" IPS	12.03	
70-365	1-1/2" IPS	16.23	

POLYETHYLENE ICE MAKER TUBING MILKY WHITE COLOR



SOLD IN COILS OF 100 FEET ONLY				OT
	Item #	Description	Price	Stock
7	73-214	1/4" OD X .17 ID	.33¢	

TYPE L—SOFT COPPER TUBING

73-172



6.72

• ID's are 1/8" less than OD's PRICED PER SOLD IN 60 FOOT COILS ONLY Price Stock Item # Description 73-171 1/4" ID Type-L Soft Copper 4.47

3/8" ID Type-L Soft Copper

REFRIGERATION COPPER TUBING



	FO		
Item #	Description	Price	Stock
73-170	1/4" OD Refrigeration Copper	3.36	
73-174	3/8" OD Refrigeration Copper	4.68	



36-174

(8489C)

SUPPLY TUBES

SOLD IN PKG QTY.

SOLD 6 PER

PKG ONLY

BOX QTY.

Brass 🛊 Craft **CP BRASS 3-1/2"**

COVER TUBE FOR 1/2" NOM COPPER TUBE



• 3-1/2" Long 25 per case

_0 po. 0	400		
Item #	Description	Price	Stock
31-185	CP Brass Cover Tube Only	21.57	
36-174	Bell Escutcheon Only	11.43	







Item #	Description	Pkg Qty	Price	Stock
32-116	3/8" x 12" Chrome	6	12.75	
32-616	3/8" x 12" Chrome-Bulk	100	11.91	
	3/8"x12" Polished Brass		26.19	
32-117	3/8" x 20" Chrome	6	21.36	
32-118	1/2" x 12" Chrome	6	29.10	
31-163	3/8" OD Washer Only	25	3.21	





BOX QTY

Item #	Description	Pkg Qty	Price	Stock
32-227	3/8" x 12" Plain	6	10.02	
32-228	3/8" x 20" Plain	6	16.95	
32-628	3/8" x 20" Plain - Bulk	100	15.81	
32-925	3/8"x12" Polished Brass	5	23.55	



SINGLE CONTROL SINK **SUPPLY TUBE** 3/8" O.D. WITH COMP. FITTING



3/8" x 20" CP Copper

3/8" x 20" Plain

30.00

29.73



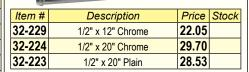
SINK & LAVATORY

SUPPLY TUBE POLISHED CHROME PLATED COPPER 3/8" O.D. - ONE PIECE

Description	Pkg Qty	Price	Stock
3/8" x 12"	6	11.82	
3/8" x 12" - Bulk	100	10.74	
3/8" x 20"	6	18.90	
3/8" x 20" - Bulk	100	15.72	
3/8" x 30"	6	28.05	
3/8" x 36"	6	34.83	
	3/8" x 12" 3/8" x 12" - Bulk 3/8" x 20" 3/8" x 20" - Bulk 3/8" x 30"	3/8" x 12" 6 3/8" x 12" - Bulk 100 3/8" x 20" 6 3/8" x 20" - Bulk 100 3/8" x 30" 6	3/8" x 12" 6 11.82 3/8" x 12" - Bulk 100 10.74 3/8" x 20" 6 18.90 3/8" x 20" - Bulk 100 15.72 3/8" x 30" 6 28.05



POLISHED CHROME PLATED COPPER 1/2" O.D. - ONE PIECE





SUPPLY TUBE **CHROME PLATED COPPER**

1 piece 3/8"

Rubber jumbo cone washer

Item #	Description	Pkg Qty	Price	Stock
32-100	3/8" x 12"	6	16.05	
32-600	3/8" x 12" - Bulk	100	14.97	
32-101	3/8" x 20"	6	25.98	

CHROMED COPPER SUPPLY TUBE COMBO

 Assembly Includes: INCLUDES ALL NECESSARY

• 3/8" x 20" chrome plated PARTS TO HOOK UP A lavatory supply tube

CLOSET OR LAVATORY • 3/8" compression SUPPLY LINE

chrome plated nut • 3/8" ferrule

· Brass friction ring

Closet cone washer

0.0000	0.10 11401101		
Item #	Description	Price	Stock
32-352	Supply Tube Combo	24.45	

PEX LAVATORY SUPPLY TUBES **CROSS-LINKED** POLYETHYLENE (PEX)



SOLD 25 PER CASE ONLY

		0022 20 : 2:: 0::02 0::2:		
Item #	Description	Price	Stock	
32-236	3/8" x 12"	3.24		
32-234	3/8" x 15"	3.93		
32-238	3/8" x 20"	4.41		
32-239	3/8" x 30"	4.95		
32-240	3/8" x 36"	7.59		

WATTS® INDUSTRIES **SINK & LAVATORY SUPPLY TUBE**

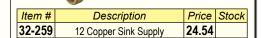
POLISHED CHROME PLATED

COPPER 3/8" O.D. - ONE PIECE

Item # Description Pkg Qty Price Stock 3/8" x 20" - Bulk 14.34 6

SOLD IN PKG QTY







SOLD 25 PER PACKAGE ONLY

Item #	Description	Price	Stock
36-111	7/16" OD x 1/2" IP Nut	.78¢	
	Lavatory Washer & Ring		

COMES

ASSEMBLED

WITH A TWIST

TIE

SUPPLY WASHER AND FRICTION RING SET

SOLD 25 PER PACKAGE ONLY

Item #	Description	Price	Stock
36-116	11/16" x 3/8" x 3/8"	2.07	
	Lavatory Washer & Ring		
36-115	7/8" x 3/8" x 3/8"	2.07	
	Closet Washer & Ring		

"POLY" CLOSET **TUBES** WITH PLASTIC FERRULE

100 PER BOX

Ite	m #	Description	Price	Stock
32-	139	1/2" x 15" Poly Closet Tube	8.25	

PLASTIC² FERRULE

ZINCLUDED

PEX SEC © TOILET TANK

SUPPLY TUBES CROSS-LINKED


32-142

POLYET	HYLENE (PEX) SOLD 25 P	ER PACI	KAGE
Item #	Description	Price	Stock
32-140	3/8" x 12"	3.24	
32-141	3/8" x 15"	3.72	
32-142	3/8" x 20"	4.23	

32-248 Notes

32-249





crimp



25 PER BUX			
Item #	Description	Price	Stock
32-291	12" Faucet Connector	10.83	
32-292	20" Faucet Connector	12.15	

3/8" OD COMP. X 3/8" **OD DELTA STYLE** STAINLESS STEEL FAUCET **CONNECTORS**

Nitrile cone

washers



Item #	Description	Price	Stock
32-280	12" Faucet Connector	9.99	
32-293	16" Faucet Connector	12.75	
32-281	20" Faucet Connector	13.59	

1/2" FIP X 1/2" **FIP STAINLESS** STEEL FAUCET **CONNECTORS**



25 PE	K BOX
Descri	iption

Item #	Description	Price	Stock
32-288	12" Faucet Connector	9.42	
32-290	20" Faucet Connector	11.10	

1/2" OD COMP. X 1/2" FIP STAINLESS STEEL FAUCET **CONNECTORS**



25 PER BOX

inner core

Item #	Description	Price	Stock
32-282	12" Faucet Connector	10.41	
32-278	16" Faucet Connector	10.83	

3/8" OD COMP. X 1/2" FIP STAINLESS STEEL FAUCET **CONNECTORS**



25 PER BOX

Item #	Description	Price	Stock
32-260	9" Faucet Connector	7.50	
32-274	12" Faucet Connector	7.50	
32-272	16" Faucet Connector	8.28	
32-275	20" Faucet Connector	8.28	
32-276	30" Faucet Connector	12.66	
32-277	36" Faucet Connector	12.66	

3/8" COMP. X 3/8" MIP **DISHWASHER HOSE**



			_
Item #	Description	Price	Stock
32-948	4' Dishwasher Hose	20.82	
32-949	5' Dishwasher Hose	22.98	

CONNECTORS

TOILET

3/8" OD COMP. X 7/8" **BALLCOCK STAINLESS** STEEL TOILET **CONNECTORS**



25 PER BOX

Item #	Description	Price	Stock
32-283	9" Toilet Connector	7.56	
32-284	12" Toilet Connector	7.71	
32-286	16" Toilet Connector	9.81	
32-285	20" Toilet Connector	11.10	

FULL FLOW 1/2" OD COMP. X 7/8" BALLCOCK STAINLESS STEEL TOILET CONNECTOR



25 PER BOX

Item #	Description	Price	Stock
32-368	12" Toilet Connector	28.15	

1/2" OD COMP. X 7/8" BALLCOCK STAINLESS STEEL **TOILET CONNECTOR**



25 PER BOX

Item #	Description	Price	Stock
32-287	12" Toilet Connector	8.70	

3/8" OD COMP. X 7/8" **BALLCOCK W/BRASS** BALLCOCK NUT

STAINLESS STEEL TOILET CONNECTORS 25 PER BOX



Item #	Description	Price	Stock
32-364	9" Toilet Connector	8.46	
32-367	12" Toilet Connector	9.81	
32-369	16" Toilet Connector	12.15	
32-375	20" Toilet Connector	12.66	

1/2" FIP X 7/8" BALLCOCK STAINLESS STEEL TOILET CONNECTOR



25 PER BOX

	ZOT LIK DOX		
Item #	Description	Price	Stock
32-294	12" Toilet Connector	10.08	·



STAINLESS STEEL CONNECTORS

Fluidmaster.

NO BURST® STAINLESS STEEL CONNECTORS

SOLD EXCLUSIVELY TO PROFESSIONALS



- Stainless steel connectors with stainless steel ferrules
- · Heavy duty nickel plated nuts
- FDA and NSF approved polymer inner core
- Over 250 feet of stainless steel wire per foot ensures the highest bursting strength available



3/8" OD COMP. X 1/2" FIP STAINLESS STEEL

FAUCET CONNECTORS



Item #	Description	Price	Stock
32-320	9" - Mfg # BIF09	9.93	
32-321	12" - Mfg # PRO1F12	12.24	
32-322	16" - Mfg # PRO1F16	12.66	
32-323	20" - Mfg # PRO1F20	13.05	
32-324	30" - Mfg # PRO1F30	19.23	

Fluidmaster.

1/2" OD COMP. X 1/2" FIP STAINLESS STEEL FAUCET CONNECTORS



Item #	Description	Price	Stock
32-318	9" - Mfg # B3F09	12.72	
32-325	12" - Mfg # B3F12	14.58	
32-326	20" - Mfg # B3F20	19.74	



Item #	Description	Price	Stock
32-316	12" - Mfg # PRO6F12	13.68	
32-317	20" - Mfg # PRO6F20	19.50	

3/8" OD COMP. X 3/8" OD DELTA STYLE STAINLESS STEEL FAUCET CONNECTORS

Item #	Description	Price	Stock
32-333	12" - Mfg # PRO8F12	11.40	
32-334	16" - Mfg # B8F16	16.35	
32-335	20" - Mfg # PRO8F20	17.19	



Item #	Description	Price	Stock
32-327	12" - Mfg # PRO4F12	13.05	
32-329	20" - Mfg # PRO4F20	20.49	
32-330	30" - Mfg # PRO4F30	19.83	



3/8" OD COMP. X 7/8" BALLCOCK STAINLESS STEEL

TOILET CONNECTORS



Item #	Description	Price	Stock
32-342	6" - Mfg # BIT06	10.98	
32-336	9" - Mfg # PRO1T09	11.40	
32-337	12" - Mfg # PRO1T12	11.79	
32-338	16" - Mfg # BIT16	12.24	
32-339	20" - Mfg # PRO1T20	15.09	



STAINLESS STEEL
TOILET CONNECTORS



Item #	Description	Price	Stock
32-341	12" - Mfg # B3T12	14.58	

1/2" IPS COMP. X 7/8" BALLCOCK
STAINLESS STEEL
TOILET CONNECTORS



Slock	Price	Description	Item #
	15.57	20" - Mfg # PRO4T20	32-262
	15.57	20" - Mfg # PRO4T20	32-262



Item #	Description	Price	Stock
32-401	9" - Mfg # PRO1T09M	15.36	
32-402	12" - Mfg # PRO1T12M	15.90	
32-403	16" - Mfg # PRO1T16M	17.28	
32-404	20" - Mfg # PRO1T20M	18.18	

NEW

HONOR THY PLUMBER™



Item #	Description	Price	Stock
32-354	1/4" x 1/4" x 60"	34.33	
32-355	1/4" x 1/4" x 72"	34.85	
32-357	1/4" x 1/4" x 96"	46.55	
32-363	1/4" x 1/4" x 120"	48.33	

WATER CONNECTORS

TUBULAR AND SUPPLIES





BRAIDED PVC FLEXIBLE TOILET TANK CONNECTORS 3/8" COMP X 7/8" **BALLCOCK NUT**

HIGH PRESSURE

HOSE "Y" MIXER



Item #	Description	Price	Stock
32-265	12" Braided PVC	8.04	
32-269	16" Braided PVC	8.58	
32-266	20" Braided PVC	9.69	
32-268	30" Braided PVC	11.82	
32-271	36" Braided PVC	13.50	

Fluidmaster,

NO BURST®

WASHING MACHINE

3/4" FGH X 3/4" FGH X 5 FT



• 25 per box

Item #	Description	Price	Stock
32-147	9" Braided PVC	5.52	





• 3/8" I.D. - Straight female swivel hose connection both ends

Item #	Description	Price	Stock
53-650	5 Foot	13.44	
53-649	6 Foot	15.72	
53-651	8 Foot	19.47	

BRAIDED STAINLESS STEEL WASHING MACHINE CONNECTORS



3/4" FHT X 3/4" FHT

WITH BRASS **FITTINGS**

• 10 per box

Item #	Description	Price	Stock
32-301	48" (4 Ft.) Braided S.S.	24.84	
32-302	60" (5 Ft.) Braided S.S.	26.97	
32-303	72" (6 Ft.) Braided S.S.	29.04	





SOLD 2 PER PACKAGE ONLY		
om #	Description	Dri

Item #	Description	Price	Stock
32-350	Washing Machine Hose	29.35	



· With plated fittings

Item #	Description	Price	Stock
53-652	Hose "Y"	19.53	



Item #	Description	Price	Stock
53-656	5 Foot	21.36	
53-654	6 Foot	23.61	

CLOTH INSERTED NEOPRENE HOSE FOR DISHWASHER DRAIN



	SOLD IN COIL OF	PRI	CED
 Cloth ins 	serted 50 FEET ONLY	PER	FOOT
Item #		Price	Stock
51-411	5/8" I.D.	3.18	
51-412	7/8" I.D.	4.47	

Fluidmaster, NO BURST®



Item #	Description	Price	Stock
32-348	4' Dishwasher Hose	28.71	
32-349	5' Dishwasher Hose	28.55	

NSF.

32-378

GARDEN HOSE SWIVEL COMPRESSION X FEMALE

76-116 76-117



76-116 1/4" x 3/4" Ice maker Adap. 25 11		
10-110 1/4 x 3/4 Ice maker Adap. 25 11	1.19	
76-117 3/8" x 3/4" Ice maker Adap. 25 12	2.72	
76-118 3/8" x 3/4" Dishwasher Ad. 25 14	4.22	

BRAIDED STAINLESS STEEL DISHWASHER CONNECTORS 3/8" COMP X 3/8" COMP WITH 90° ELBOW







The second second second	-		
			(
THE PARTY OF THE P	-	- 1	
	STATE OF THE PARTY	- Land	1

• 10 per box

Item #	Description	Price	Stock
32-296	48" Braided Stainless Steel	25.53	

BRAIDED STAINLESS STEEL DISHWASHER CONNECTORS 1/2" FIP X 3/8" COMP WITH 90° ELBOW



• 10 per box

Item #	Description	Price	Stock
32-299	48" Braided Stainless Steel	36.53	



W	WITH 90° ELBOW					
Item #	Description	Price	Stock			
32-376	48" (4 Ft.) Braided S.S.	54.03				
32-377	60" (5 Ft.) Braided S.S.	62.00				

72" (6 Ft.) Braided S.S.

69.95



CONNECTORS

BRAIDED STAINLESS STEEL WATER HEATER CONNECTORS 3/4" MIP X 3/4" FIP



BRAIDED STAINLESS STEEL WATER HEATER CONNECTORS 3/4" FIP X 3/4" FIP









- With Brass Fittings
- 10 per box

Item #	Description	Price	Stock
32-307	12" Braided S.S.	29.33	
32-308	18" Braided S.S.	32.30	



- · With Brass Fittings
- 10 per box

Item #	Description	Price	Stock
32-310	12" Braided S.S.	25.05	
32-311	18" Braided S.S.	28.20	
32-312	24" Braided S.S.	30.93	

With Brass Fittings

• 10 per box

WB00 SERIES

	Item #	Description	Price	Stock
	32-305	18" - 3/4" MIP x 7/8" Comp.	56.60	
	32-351	18" - 3/4" IPS x 3/4" Comp.	31.65	

DIELECTRIC NIPPLE



Item #	Description	Price	Stock
35-221	Heat Trap Nipple Pair	24.54	

DIELECTRIC **NIPPLE**



Item #	Description	Price	Stock
35-219	3/4" x 2"	10.23	
35-220	3/4" x 3"	8.94	

BEVELED WATER HEATER CONNECTOR WASHER




SOLD IN PACKAGES OF 10 ONLY				
Item #	Description	Price	Stock	
35-230	Dielectric Washer	2.73		

WATER HEATER CONNECTORS **COPPER-FLEX™ DIRECT CONNECT UNIONS**



- Working pressure:125 psi maximum
- Operating temp.: 40- 180F
- · Brass Nuts & End Fittings Nitrile Washer
- · Improved seal Greater flexibility



25 per box

Item #	Description	Price	Stock
35-515	12"	18.66	
35-516	15"	23.22	
35-517	18"	25.32	
35-518	24"	28.35	

COPPER

WATER HEATER CONNECTORS

3/4" FIP BRASS X 3/4" FIP BRASS



Item #	Description	Price	Stock
35-527	18"	34.15	
35-528	24"	42.10	

QICKFLEX



18" COPPER PEX WATER HEATER CONNECTOR 3/4" PEX X 3/4" FIP



Item #	Description	Price	Stock
35-521	18" Qickflex Connector	48.38	

WATER HEATER CONNECTORS **COPPER-FLEX™ DIRECT**

CONNECT UNIONS

3/4" FIP BRASS X 3/4" FIP BRASS

- 25 per box
- · Superior corrosion resistance
- Improved seal Greater flexibility
- Operating temp.: 40- 180F
- Working pressure:125 psi maximum
- Brass Nuts & End Fittings Nitrile Washer

Item #	Description	Price	Stock
35-510	12"	24.42	
35-511	15"	27.03	
35-512	18"	27.93	
35-513	24"	30.18	

WATER HEATER CONNECTORS STAINLESS STEEL DIRECT **CONNECT UNIONS**

3/4" FIP BRASS X 3/4" FIP BRASS



WB06 SERIES

- Superior corrosion resistance
- Improved seal Greater flexibility
- · Operating temp.: 40- 180F
- · Working pressure:125 psi maximum

Item #	Description	Price	Stock
35-522	12" Stainless Steel	24.96	
35-523	18" Stainless Steel	26.18	
35-524	24" Stainless Steel	28.55	







WATER HEATER CONNECTORS STAINLESS STEEL DIRECT CONNECT UNIONS

3/4" FIP BRASS X 3/4" FIP BRASS

- 25 per box
- 3/4" full flow
- · Corrugated stainless steel with ProCoat clear coat
- Integrated dielectric sleeve No dielectric union needed
- · CSA & IAPMO Certified, NSF 61 & low lead compliant

Item #	Description	Price	Stock
35-501	12" Stainless Steel	22.80	
35-502	15" Stainless Steel	24.30	
35-503	18" Stainless Steel	26.40	
35-504	24" Stainless Steel	28.20	











SC21 SERIES

POLYBAGGED



INDIVIDUALLY POLYBAGGED

DESIGN CERTIFIED BY A.G.A. UNDER ANSI Z21.24 AND Z21.45

COATED STAINLESS STEEL GAS APPLIANCE


SC11 SERIES

SC54 SERIES

INDIVIDUALLY

POLYBAGGED

Stainless steel connectors are the strongest, most corrosion-resistant appliance connectors available. May be used with natural, manufactured, mixed, liquefied petroleum gases, and LP-Gas air mixtures. Tubing: Uncoated, Type 304 stainless steel, a standard austenitic stainless steel with a high chromium content. ASTM #A240. This connector's safe, solid, one-piece construction has no soldered joints. Nuts & End Fittings: Plated 12L14 and 1214SA steel. Stainless steel connectors are provided with steel flare nuts and fittings for durability and safety. Super-safe stainless steel gas connectors offer superior resistance to corrosion caused by air pollution (gases, chemicals, and cleaning solutions), petroleum products, ammonia, fatty oils & grease, ozone and most household chemicals.



5/8" O.D. (1/2" I.D.) 3/4" MIP X 3/4" MIP

INDIVIDUALLY POLYBAGGED

25 per box



-0 po. 2	•/-		
Item #	Description	Price	Stock
35-401	24"	54.55	
35-402	36"	52.78	
35-403	48"	72.55	
35-404	60"	98.38	

STAINLESS STEEL RANGE CONNECTORS 5/8" O.D. (1/2" I.D.)

1/2" MIP X 1/2" MIP

SC44 SERIES **INDIVIDUALLY POLYBAGGED**

SD44 SERIES



25	per	box
----	-----	-----

Item #	Description	Price	Stock
35-440	24"	54.55	
35-441	36"	55.88	
35-442	48"	72.55	

STAINLESS STEEL RANGE CONNECTORS 5/8" O.D. (1/2" I.D.)

3/4" MIP X 3/4" FIP



25 per box

Item #	Description	Price	Stock
35-449	48"	72.55	

STAINLESS STEEL RANGE CONNECTORS

5/8" O.D. (1/2" I.D.)

1/2" MIP X 1/2" FIP



• 25 per b	OX
Item #	De
35-410	
25 /11	

item #	Description	Price	Stock
35-410	12"	35.90	
35-411	18"	47.78	
35-412	24"	55.83	
35-413	36"	55.93	
35-414	48"	72.55	
35-415	60"	92.95	

STAINLESS STEEL RANGE CONNECTORS 5/8" O.D. (1/2" I.D.)

1/2" FIP X 1/2" FIP



 25 per box 		INDIVIDUALLY POLYB	AGGED	
	Item #	Description	Price	

Item #	Description	Price	Stock
35-429	36"	54.75	

HONOR PLUMBER

STAINLESS STEEL SL54 SERIES **HEATER CONNECTORS**

3/8" O.D. (1/4" I.D.) 1/2" MIP X 1/2" FIP



• 25 per box		ox INDIVIDUALLY POLY	INDIVIDUALLY POLYBAGGED		
ı	Item #	Description	Price	Stock	
	35-340	12"	28.88		
	35-341	18"	30.85		
	35-342	24"	35.78		
	35-344	48"	43.88		

STAINLESS STEEL **DRYER CONNECTORS**

1/2" O.D. (3/8" I.D.) 1/2" MIP X 1/2" MIP



 25 per b 	25 per box INDIVIDUALLY POLYBAGGED		
Item #	Description	Price	Stock
35-309	12"	39.55	
35-310	18"	41.25	
35-311	24"	49.83	
35-312	36"	53.30	
35-313	48"	72.55	

STAINLESS STEEL DRYER CONNECTORS

1/2" O.D. (3/8" I.D.) 1/2" MIP X 1/2" FIP

INDIVIDUALLY



Item #	Description	Price	Stock
35-320	12"	32.98	
35-321	18"	41.25	
35-322	24"	49.83	
35-324	36"	53.30	
35-325	48"	72.55	
35-326	60"	82.48	

SD44 SERIES